# PEGNL License Holder/Member-in-Training – Renewals Guide

1) Go to Member Portal using <a href="https://members.pegnl.ca">https://members.pegnl.ca</a> and 'Sign in' at the bottom of the page.

# Welcome To Our Member & Permit Portal

PEGNL is pleased to welcome you to our portal for individual members and permit holders, where you can:

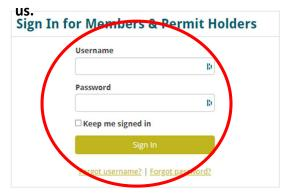
- · Reinstate your individual membership or company permit to practice
- · Complete your annual renewal starting November 1st
- · Update your personal or company information
- · Update your Permit to Practice details
- · Upload your Permit to Practice Professional Liability Insurance certificates
- · Enter or update your Professional Development Hours (not applicable to Retired or Non-Practicing Members)
- · Access PEGNL's Online Learning Centre
- · Register for PEGNL events
- · Support our scholarship programs through your donations

For step-by-step instructions on completing your renewal please click HERE.

Please be advised that our online member portal is best supported by Google Chrome, Mozilla Firefox, and Microsoft Edge. Users running on Internet Explorer may encounter difficulties in using this site.



2) On the next page (shown below), enter your username (this is you PEGNL member number) and your password, then click 'Sign In'. Use the Forgot Password link if you need it and a password reset will be sent to you the email you have on file with



# **Login Information**

Welcome to our member site!

#### Username

For individual logins, your username is your PEGNL member number. For Permit to Practice logins, your username is your PEGNL permit number.

#### **Password**

If you have forgotten your password please use the "Forgot password?" link to have a password reset link emailed to the email address we currently have on file for you. Our password requirements are:

- · At least seven characters
- At least one alphabetic character (a-z)
- At least one numeric character (0-9)

# **Browser Support**

Please be advised that our online member portal is best supported by Google Chrome, Mozilla Firefox, and Microsoft Edge. Users running on Internet Explorer may encounter difficulties in using this site.

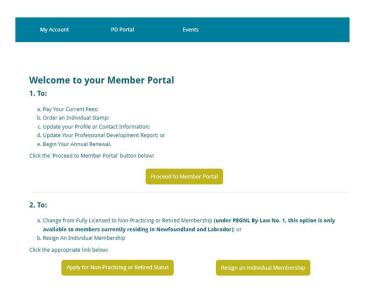
#### **Assistance**

If you encounter any issues with resetting your account, please contact us as follows:

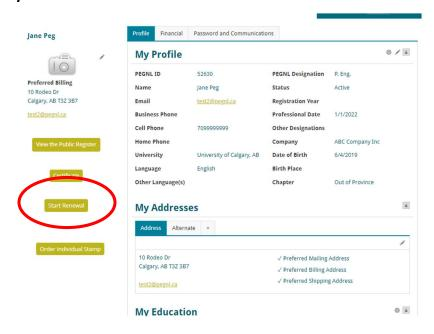
- Phone 709.753.7714
- Fax 709.753.6131
- E-Mail pegnl@pegnl.ca

For step-by-step instructions on completing your renewal please click HERE.

- 3) On the next page (shown below):
  - a. To renew your license, click 'Proceed to Member Portal';
  - b. To resign your license, click 'Resign an individual Membership' or
  - c. To change to non-practicing/retired; click 'Apply for Non-Practicing or Retired Status'



4) I you choose Proceed to Member Portal, you will land on the page shown below and you click 'Start Renewal'



5) This will prompt you to the Personal Information Update page shown below. Please ensure you complete all the fields marked with the red asterisk and verify that your information is correct. Then click 'Submit and Continue' at the bottom of the page.

# License Holder Annual Renewal - Personal Information Update

Please take a moment to ensure that your information is correct and complete.

#### **Registration Details** To update information related to your registration (e.g. name, date of birth, etc.), please contact PEGNL. **PEGNL ID** Designation(s) **Professional Date** P. Eng. 01/01/2022 12:00 AM Jane Peg 52630 **Contact Information** \* Email \* Mobile or Primary Phone **Home Phone** test2@pegnl.ca B 7099999999 þ Į) \* Confirm Email **Work Phone** Fax B B þ \* Company ABC Company Inc [¦ı **Address Information** \* Main Address **Alternate Address** 10 Rodeo Dr $\begin{bmatrix} 1 \\ 1 \end{bmatrix}$ [¦ı [;1 [¦i []1 ]¦ı \* City, Province Postal City, Province Postal It, AB $[^t_i]$ Calgary [h. [h T3Z 3B7 []1 [¦ı \* Country Country Canada \* Preferred Billing Address \* Preferred Mailing Address Main Address Main Address O Alternate Address O Alternate Address

6) This will lead you to the Annual Good Character Declaration Page shown below which is a requirement required under the Engineers and Geoscientists Regulations 2011.

Once complete, click 'Submit and Continue'.

# **Annual Good Character Declaration**

Under the Engineers and Geoscientists Regulations, 2024, PEGNL members must be in professional good standing to be eligible for renewal. To confirm your continuing professional good standing status, please answer the questions below using the dropdown boxes and type your full name in the designated area. If you answer Yes to any of the questions, please provide details in the text box that appears below the dropdown boxes.
Have you, in the past year:
•been convicted of an offence under the provisions of the Criminal Code of Canada or a similar penal statute of another country?  No   V
•other than an administrative suspension for non-completion of renewal requirements, been suspended, disqualified, or disciplined in any was as a member of any professional organization?  No   V
I understand that I am bound by the Engineers and Geoscientists Act, 2008, Regulations, 2024, and By-laws, including the Code of Ethics and any misstatements may subject me to disciplinary proceedings as defined in this legislation.  I also declare that I have read and understand all the above questions and that I may be asked to supply additional documents or details related to any of the above questions answered "Yes".
•Signature: bh
By typing your name in this form you hereby consent and agree that entering your information through the use of your keypad, mouse or device constitutes your signature, acceptance and agreement as if actually signed by you in writing and has the same force and effect as a signature affixed by hand. Further, you agree that the lack of certification authority or other third party verification will not in any way affect the validity or enforceability of your signature or any resulting contract. Please ensure that you have reviewed the form for accuracy and completeness before signing.
Submit and Continue

7) Next is Professional Development Program Report for 2023. To add PD activities and submit your PD report, or to take advantage of two possible exemption routes, please select the "Continue to Professional Development Reporting and Exemptions" button below. Note: If you are a Member in Training (MIT) you are not required to meet the PDH requirement for professional development (PD) until the year you obtain full licensure as a professional. However, for potential carryover, you are encouraged to enter your PD Activities.

# **Professional Development Program Report for 2024**

You have reached this page because you have not yet completed and filed your PD report, or requested an exemption, for the current renewal period.

## **Professional Members:**

To add PD activities and submit your PD report, please select the "Continue to Professional Development Reporting and Exemptions" button below.

If you wish to pay your fees now and complete your PD report later (it must be completed by December 31), select "Pay my Fees without PD".

#### **Professional Development Exemptions**

If you are on parental leave or extended sick or disability leave, you may apply for a PD exemption during this renewal. To apply for the exemption, select the "Continue to Professional Development Reporting and Exemptions" button below and follow the instructions on the next page.

#### Members-in-Training:

If you are a Member in Training (MIT) you are not required to meet the 30 PDH requirement for professional development (PD) until the year you obtain full licensure as a professional. In the year of full licensure MITs will be required to meet this requirement and are therefore encouraged to enter their PD activities annually to become familiar with the process and to allow for potential carryover into the professional years. You can enter activities by selecting "Continue to Professional Development Reporting and Exemptions" or you can "Pay my Fees without PD".

Continue to Professional Development Reporting and Exemptions

Pay my Fees without PD

Please Note:To complete the renewal process and maintain your right to practice, your PD report must be completed and submitted by December 31 (in addition to your fee payment). If PD report is not submitted and/or fees are not paid by December 31, a 15% reinstatement fee will be applied to your account.

8) Once you reach the PD Submissions page, click the current reporting year.

My Account	PD Po	rtal		Events					
Information			<b>bmissio</b> your PD activi	3 1.7%	ons, you must first select the current reporti	ng year.			
Guideline		Year	Status	<u>Title</u>	Employer	Exempt?	Audit		
PEGNL Professional  Development Guideline		2024	In progress	Professional Standards Director	Professional Engineers and Geoscientists Newfoundland and Labrador	False	False		
Exemption Requests  Professional Development		2023	Submitted	Professional Standards Director	Professional Engineers and Geoscientists Newfoundland and Labrador	False	False		
Exemption requests are part of the Annual Renewal process. During Annual License Renewal,		2022	Submitted	Professional Standards Director	Professional Engineers and Geoscientists Newfoundland and Labrador	False	False		

9) If you need to apply for a Professional Development report exemption for sick, disability or parental leave, click "Apply for a PD Exemption" and proceed to Step 10.

If you are registered with one of the listed jurisdictions as your "home" jurisdiction, you can obtain an exemption by clicking the "Proceed to Declaration" button, completing the declaration, and then proceeding to Step 17.

Otherwise, add your Professional Development Activities by clicking on each of the four circled boxes as required until all activities are entered in accordance with the <a href="Professional Development Program Requirements">Professional Development Program Requirements</a>, then move to Step 11. Refer to the Appendix A – Online PD Portal Instructions in the CPD Program Requirements for more details.

# **Professional Development Program Report for 2024**

# **Professional Development Report Exemption**

Professional Development exemptions are available to those on parental leave or sick/disability leave. If you need to apply for a Professional Development report exemption for the reporting year, you should first log any PD activities for the reporting year by completing Step 1 below. If you had no activities in the reporting year or you have completed Step 1, click the "Apply for a PD Exemption" button to move to the next page where you may apply for the exemption if you meet the criteria.

Apply for a PD Exemption

# Resident in another Canadian Jurisdiction accepted by PEGNL

If you reside in, are registered and in good standing with one of the Canadian regulators (considered your home jurisdiction) listed below, and you have met the requirements for Professional Development reporting in your home jurisdiction, please select the Proceed to Declaration Page button below to bypass PD reporting with PEGNL.

- · Engineers Geoscientists New Brunswick
- · Engineers & Geoscientists British Columbia
- Association of Engineers & Geoscientists of Saskatchewan

Proceed to Declaration Page

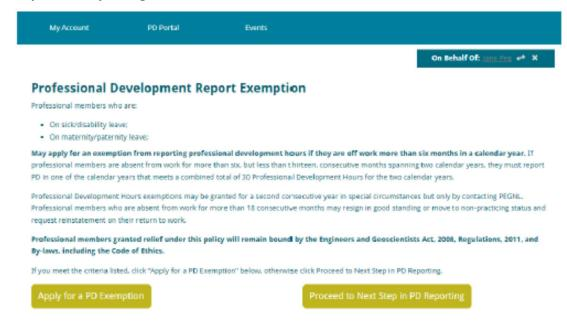
# Step 1: Add Professional Development Activities for the Current Year

Click on the appropriate button in the Create a new PD record box below and follow the instructions for that category on the subsequent page



Below is a summary of your professional development records for 2024. You are invited to update your PD history throughout the year to reduce time and effort during your annual membership renewal process.

10) If you meet the requirements on the page shown below, click 'Apply for a PD Exemption' and follow the instructions on that page. Otherwise, click 'Proceed to Next Step in PD Reporting' to continue.



11) Following the activity description requirements for each type of learning, provide the date of the activity, details of the learning activity and then enter the hours spent on the activity. Click 'Save and Return' after completing each entry.



12) When all entries are complete, click 'Proceed to Next Step in PD Reporting' at the bottom of the page in Step 9 and complete details on your current employment, ensuring your duties and responsibilities cover the aspects of engineering or geoscience you are currently involved in. Click 'Save Changes'.

Step 2: Complete the required information below



13) Enter the number of hours you wish to claim in each learning category by completing the "PDH Claimed for Current Year" column on the same page as shown below. You must meet the mandatory minimums of 2 hours for Ethical Practice and 1 hour for Regulatory Learning to be allowed to proceed. Click 'Update' then 'Continue with PD Submission' to continue.

Step 3: Claim PD Hours to complete Annual Activity Record

Complete the PDH Claimed for Current Year column and click the update button to ensure your total matches the **PDH Required** line. If your total is greater than the **PDH Required** line, you should reduce your hours claimed to maximize your carryover for subsequent years. If it is negative, you will need to add more activities or enter a deferral agreement on the next page.

Category	2023 Carryover	2024 Reported	Category Maximum	PDH Claimed for Current Year*
Ethical Practice	19.00	5.00	30.00	5.00
Regulatory Learning	9.00	16.00	30.00	9.00
Technical Learning	88.50	0.00	30.00	2.00
Non-Technical Learning	73.00	0.00	30.00	2.00
Totals	189.50	21.00		18.00
	PDF	PDH Required		30.00
				Update

<sup>\*</sup> Enter values up to the sum of the available carryovers and hours reported in the current year for each category.

Any PDH remaining in the Technical and Non-Technical categories after your submission will automatically be carried over to the next PD reporting cycle.

14) If you <u>have met</u> the program requirements (column total exceeds the PDH Required line), click on 'Submit My PDH to PEGNL' as shown below to complete your PD report submission.

# License Holder Annual Renewal - Professional Development Completion

Once you submit your professional development you will automatically open the upcoming renewal year for entry and no further changes will be permitted. A reminder to all license holders that your PDH submissions are subject to random audit. Please ensure that you retain sufficient evidence of your PDH activities to allow you to complete an audit successfully if you are called upon by PEGNL.

# Summary of Professional Development Submission

Title: Civil Engineer II
Employer: ABC Company

Responsibilities: Design the mechanical systems for industrial, commercial and institutional facilities.

**PDH Submission:** 

PDH Required: 30.00

PDH Submitted: 30.00

PDH Remaining: 0.00

Return to My PDH Summary

Submit my PDH to PEGNL

15) If you <u>have not met</u> the program requirements (column total is less than PDH Required line) when you click on Continue with PD Submission' you will land on the page below provided you have met the mandatory minimums outlined in Step 15. You must check the box indicating your agreement to meet the total hours required in the next reporting year, which includes next year's 30 PDH plus this year's shortfall and type your name in the Signature box. Then click 'Apply for Deferral of PDH Requirements'.

# Membership Renewal - Professional Development Incomplete!

Your professional development submission for this renewal period is incomplete. You have a deficit of 4.00 Professional Development Hours. Your options are as follows:

# 1. Add Additional Professional Development Hours

Members may add additional Professional Development Hours to reach the minimum requirement of 30 hours per year.

Add additional PDH

# 2. Professional Development Deferral

If you are unable to meet your Professional Development obligations for the current renewal period, you are permitted to defer any number of PDHs to the following year, subject to PEGNL approval. When choosing this option please bear in mind that:

- Your deficit of PDH will automatically be transferred to the upcoming renewal period, for example, if you have a deficit of 20 PDH for this year you will
  need to complete 50 PDH next year (30 + 20)
- · You will be required to complete your PDH requirements next year without any further deferral.

If you wish to apply for this option, please complete the declaration below and type your full name as evidence of your agreement with the terms of the undertaking.

	ete a minimum of 30 + 4.00 Professional Development Hours for the upcoming year. I understand that my license will not be coming year if this requirement is not met. I further understand that this exception to the standard Professional Development policing
is subject to DECNE review	on sproval.
* Signature:	
agree that the lack of certi	to form, you hereby consent and agree that entering your information through the use of your keypad, mouse or device constitutes e and agreement as if actually signed by you in writing and has the same force and effect as a signature affixed by hand. Further, you fication authority or other third party verification will not in any way affect the validity or enforceability of your signature or any ensure that you have reviewed the form for accuracy and complete way derive signature.

16) Whether you have chosen submission of your PD Report or Deferral, you will land on one of the confirmation pages below ad will click, 'Continue to Pay Fees'.

# License Holder Annual Renewal - Application for Deferral of PD Requirements Received

Your application for a deferral of Professional Development requirements has been received by PEGNL. You may now begin recordkeeping for the new PD cycle and are encouraged to plan out your PD activities to ensure that you meet your goal for the coming year.

Continue to Pay Fees

Or

# License Holder Annual Renewal - Professional Development Report Received

# Thank you

Your professional development report has been received. You may now begin recordkeeping for the new PD cycle.

Continue to Pay Fees

- 17) You will land on the page below where you have some choices:
  - a. If you do not wish to pay the Connections membership fees listed (only for residents of Newfoundland and Labrador), you must check the box next to the words "I wish to opt out of participation in my Connections group"
  - b. If you do not wish to donate to the PEGNL Endowment Fund, you must enter the number 0 in the box next to Donation Amount.
  - c. If you are unemployed, on maternity/parental leave, on sick or disability leave or enrolled full-time in an education program relevant to your professional development circumstances, you may apply for a fee deferral by clicking the 'Apply for Fee Abatement' button.

### A. Optional Fees and Donation

# 1. Connections Membership

Connections allows you to network with your fellow engineers and geoscientists, participate in exclusive professional development opportunities and partake in regular social events. You are presently eligible for membership in the following Connections group based on your address of record with PEGNL:

# Out of Province (No Connections Group Available)

The fee to become a member of your Connections group is optional, with the ability to opt out below. If you wish to apply for membership in an alternative Connections group please contact PEGNL.

□ I wish opt out of participation in my Connections group. I understand that I will not receive program information, event invitations or other

# 2. PEGNL Endowment Fund

Each year the PEGNL Endowment Fund supports engineering and geoscience students through scholarships and bursaries. All members are encouraged to contribute and heav receipt will be issued for all donates as. If you do not wish to donate, please enter 0 in the box below.

ield please enter 0 if you do not wish to donate

# B. Fees Abatement for Special Circumstances

If you are unemployed, on maternity/parental leave, on sick or disability leave or enrolled full-time in an education program relevant to your professional development circumstances and wish to apply for reduced fees, please click the button below.

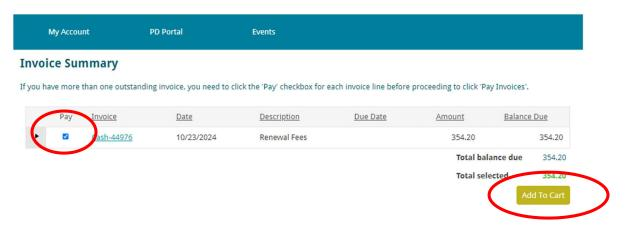


18) Once options a and b are completed, click the 'Submit and Continue to Fees' button near the bottom of the page.

# C. Fee Payment



19) On the next page, check the "Pay" box next to your invoice and then click "Add to Cart".



20) On the next page, the card information by first selecting your card type from the dropdown box (you can use Visa, Mastercard, AMEX or Debit) and filling in the card number (no spaces), the name on the card, the expiry date, the three-digit CSC or security code and the postal code for the billing address of the card. Click 'Submit Order' and you're done!

